



**January 26, 2022** 







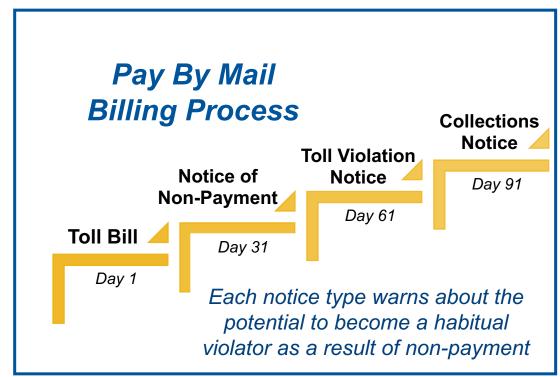


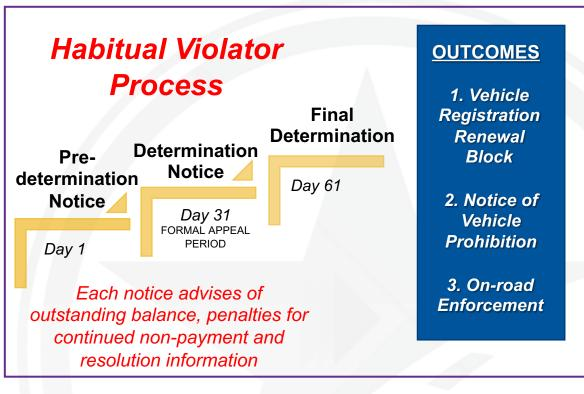
**Tracie Brown** 

**Director of Operations** 



#### **Escalating Communications**







#### **Staff Recommendation**

- »Approve a Vehicle Prohibition Order for the identified habitual violator customers
  - » Number of prohibited vehicles: 504
  - » Total number of unpaid tolls: 251,190
    - Average number of outstanding tolls per vehicle: 498
    - Average unpaid balance: \$1,500.09

#### » Next Steps

- » Customers will receive *Prohibition Order* by mail
- » Customers found to be in violation of prohibition are subject to warning, citation with up to \$500 fine and / or vehicle impoundment










### **Annual Report**



- » Yearly review of the agency and its performance
- » Features key projects and financial statements

» Required as part of the Texas Administrative Code



#### Distribution



» Distributed digitally to an extensive list of elected officials, key stakeholders and agency e-newsletter subscribers



» Printed copies available upon request and provided to investors



» Available on website



» Shared via social media



### **A Dynamic Resource**

» Evolved from a required milestone to a dynamic resource

#### » **Demonstrates** commitment to

- » transparency
- » fiscal responsibility and accountability
- » dependability and dedication to public service
- » visionary leadership







### A Regional Investment



»\$2.99 billion in infrastructure improvements



» 380\* lane miles open to traffic



» About half of that includes non-tolled improvements

<sup>\*</sup> Includes tolled and non-tolled lane miles on 183A Toll, 290 Toll, 71 Toll Lane, MoPac Express Lane, 45SW Toll, 183 Toll, and 183 North.



### 183A Phase III: The Road Well-Traveled



» Extension of the existing 183A Toll Road

- » Accommodates future growth
- » Completion anticipated 2025



### 183 Toll: Turning the Corner on Mobility



- » Full length of 183 Toll opened March 2021
- » Three tolled and three non-tolled lanes in both directions

- » Continuous sidewalks, bike lanes and shared use path
- » Will serve as a reliable alternative to I-35




### 183 North: The Road Ahead



- » Great Hills Constructors selected as Design-Build contractor
- » Groundbreaking in 2022
- » Addition of express lanes in center median and fourth general-purpose lane



#### **MoPac South: The Road Most Traveled**




- » South MoPac from Cesar Chavez to Slaughter Lane
- » Ranked as the 20<sup>th</sup> most congested roadway in Texas
- » Open House #5 held in late-2021 into early-2022

» Barton Skyway Ramp Relief: adding pavement for auxiliary and merge lanes on southbound MoPac to alleviate congestion at the ramps near Lady Bird Lake.



### 290 East: Eastward Bound



- » Third and final flyover at 290/130 completed 5 months early
- » Usage already outpacing projections



#### **Multimodal Momentum**

» More than 70 miles of shared use paths or sidewalks are in place or planned.




- » 45SW Trail
  - 4.5-mile trail with interpretive signs and augmented reality experiences



- » 183 Trail
  - 10-mile trail with trailheads and interpretive signage coming soon







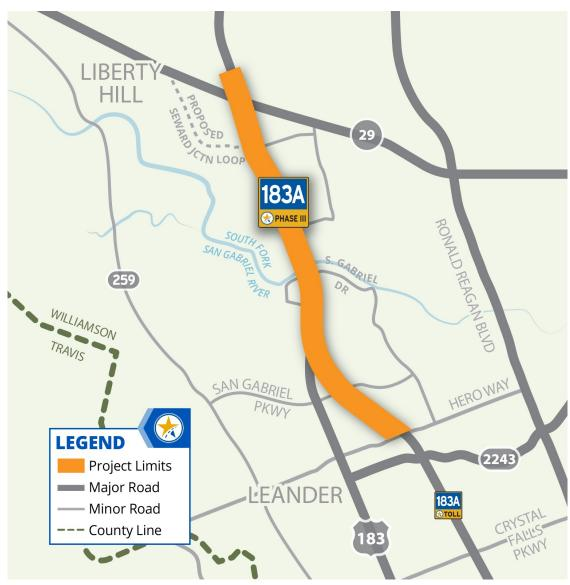
### **2021 Financial Statements**

Adopted on September 29, 2021 during the regularly scheduled Board Meeting for that month.





### **183A Phase III Summary**



- » Project Description: The project includes a 5.3-mile extension of the existing 10-mile 183A Toll Road to the north
- » Limits: Hero Way to north of SH 29
- » Total Project Cost: \$277M
- » Construction Cost: \$175M
- » Notice to Proceed: 3/28/2021
- » Open to Tolling: Early 2025



#### **183A Phase III Project Status**

#### »Current Project Status:

- » Contract Time started 4/26/2021
- » Overall Project Construction is 23% Complete

#### »Work Underway:

- » Prep ROW/Earthwork
- » Bridge Substructure
- » Neighborhood Walls and Retaining Walls
- » Drainage Systems
- » Waterlines



# **Project Financials**

Original Contract Amount:	\$ 175,695,656.17
Authorized Changes (Change Order and Amendments)	
Previous Periods:	\$ -
This Period	\$ -
Current Authorized Contract Amount:	\$ 175,695,656.17
Draw Requests 1 – 7:	\$ (27,563,830.98)
Draw Request 8:	\$ (6,684,383.55)
Draw Request 9:	\$ (3,386,000.00)
Draw Request 10:	\$ (2,888,480.99)
Total Amount Earned to Date:	\$ (40,522,695.52)
Amount remaining for work to be completed:	\$ 135,172,960.65
Total Percent of Budget Expended through November 2021:	23.1%



# Construction Activities: Seward Junction Lp





December 2021



## Construction Activities: Whitewing Dr.





December 2021



## Construction Activities: San Gabriel River





December 2021



## **Shared Use Path Pedestrian Bridge**

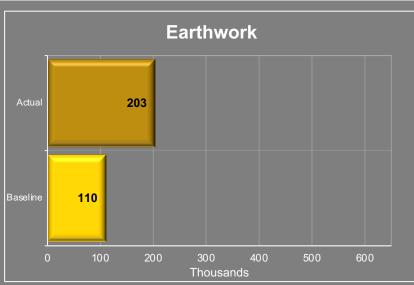


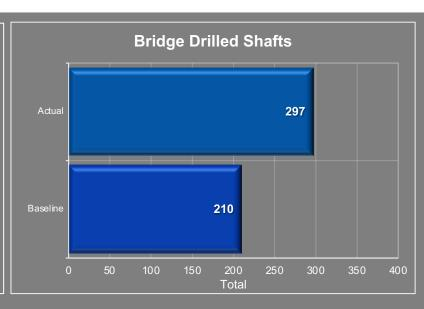


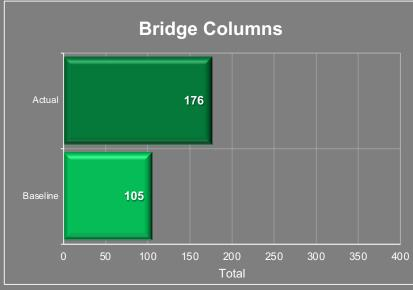


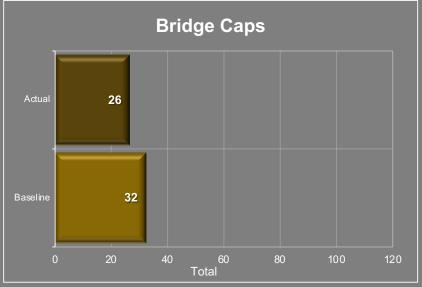
#### **Contract Metrics**

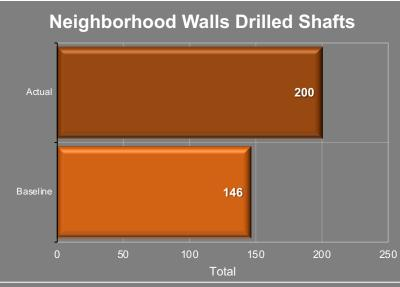








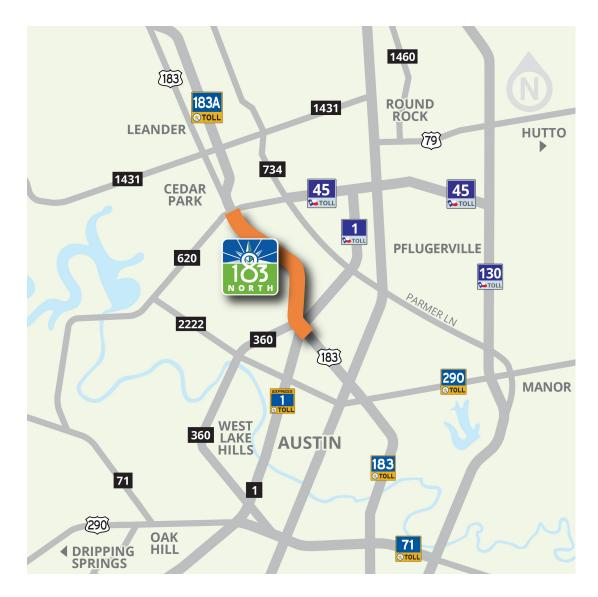








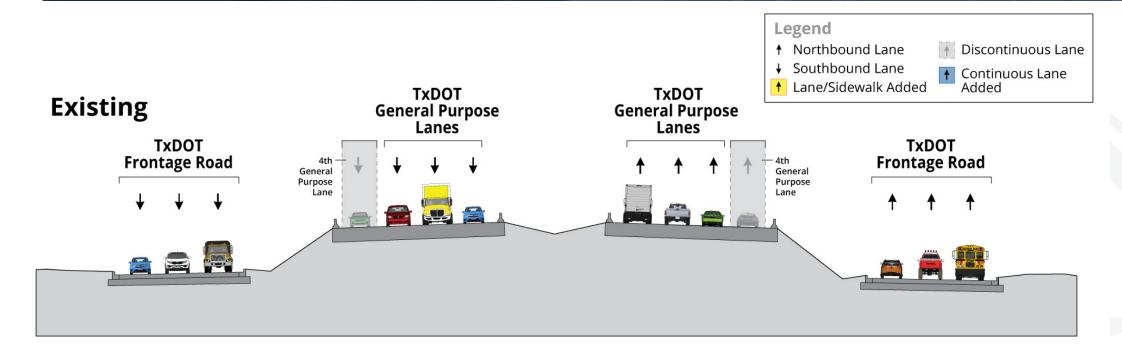
### **183 North Mobility Project**

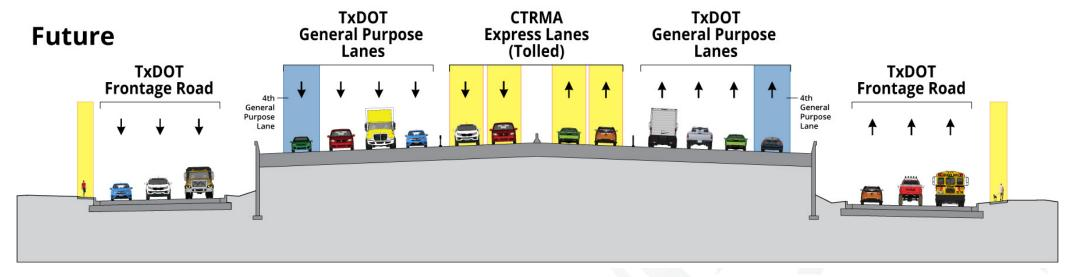


- » Project Description: 9-mile Express Lane Project along US 183; GP Lane improvements; DCs at MoPac
- » Limits: SH 45 to MoPac
- » Total Project Cost: \$612M
- » Design/Build Cost: \$491.9M
- » Notice to Proceed: NTP1 Issued 4/15/2021; NTP2/3 issued 6/28/2021
- » Open to Tolling: Early 2026



### **183 North Mobility Project**







## **Project Financials**

Original Contract Amount:	\$ 477,149,654.00
Authorized Changes (Change Order and Amendments)	
Previous Periods:	\$ -
This Period	\$ 14,742,133.32
Current Authorized Contract Amount:	\$ 491,891,787.32
Draw Requests 1 – 5:	\$ (64,611,081.39)
Draw Request 6:	\$ (1,518,717.01)
Draw Request 7:	\$ (3,285,262.82)
Draw Request 8:	\$ (3,845,610.06)
Total Amount Earned to Date:	\$ (73,260,671.28)
Amount remaining for work to be completed:	\$ 418,631,116.04
Total Percent of Budget Expended through November 2021:	14.9%



### **Project Status**

#### » Design Activities

- » 30% Design:
  - Vast majority of submittals have been completed
  - Some bridge, retaining wall, and SW3P submittals forthcoming
- » 65% Design:
  - Submittals began in December and will continue into 1st quarter 2022
- » Early Release for Construction (ERFC)
  - Design submittals to support the work in the median (median access and bridge widening) have been submitted
  - More to be submitted in early 2022

#### » Permitting:

Water Pollution Abatement Plan (WPAP) permit is on the critical path to commence construction activities. The permit was submitted to the Texas Commission on Environmental Quality (TCEQ) on 12/7/21 for administrative review. Great Hills Constructors (GHC) has responded to comments and the permit was resubmitted on 12/21/21



### **Initial Construction Activities**

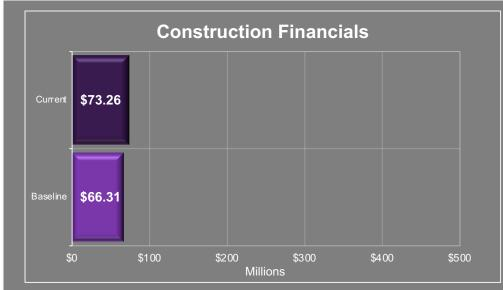
### »The initial construction activities will include:

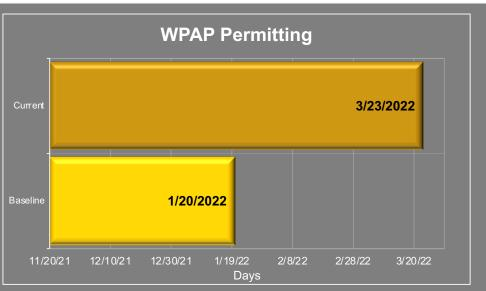
» Installation of High Mast Lighting (not dependent on WPAP permit)

- » Subject to WPAP Permit approval (anticipated April 2022):
  - Initial diamond grinding of general-purpose lanes (NGCS)
  - Median earthwork and drainage activities to support express lanes

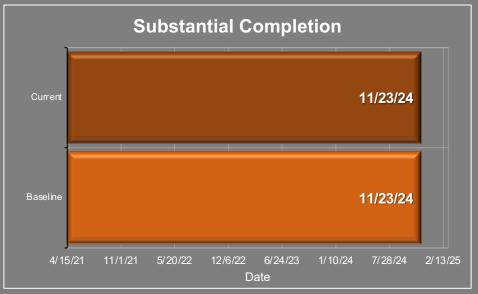


### **Contract Metrics**









# **Briefings and Reports**

**Executive Director Board Report** 

A. Report on TIFIA Loan closing for the 183 North Mobility Project

B. Agency performance metrics

- (i) Roadway performance
- (ii) MoPac performance
- (iii) Call center performance

James Bass
Executive Director

#9A-B



### TIFIA Loan — 183 North

- » The Transportation Infrastructure Finance and Innovation Act (TIFIA) program provides credit assistance for qualified projects and is administered by Build America Bureau of the USDOT.
- » TIFIA offers flexible repayment terms and is limited to no more than 33 percent of reasonably anticipated eligible project costs.
- » TIFIA Loan for up to \$250,289,625 for the 183 North Mobility Project closed on December 21, 2021
- » Interest Rate: 1.89%
- » Purpose: Take out Bond Anticipation Notes issued on April 14, 2021
- » Anticipated Draw Date: 1/1/2026
- » Final Maturity Date: 1/1/2056

# **Briefings and Reports**

**Executive Director Board Report** 

A. Report on TIFIA Loan closing for the 183 North Mobility Project

B. Agency performance metrics

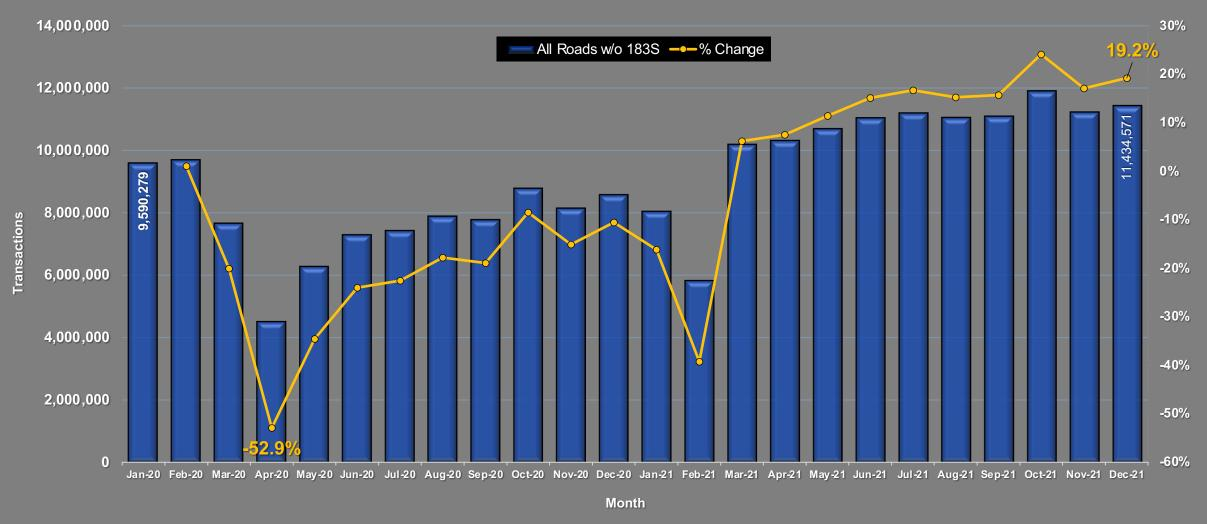
- (i) Roadway performance
- (ii) MoPac performance
- (iii) Call center performance

James Bass
Executive Director

#9A-B

### Monthly Transaction Trend (all roads w/o 183 South) 43

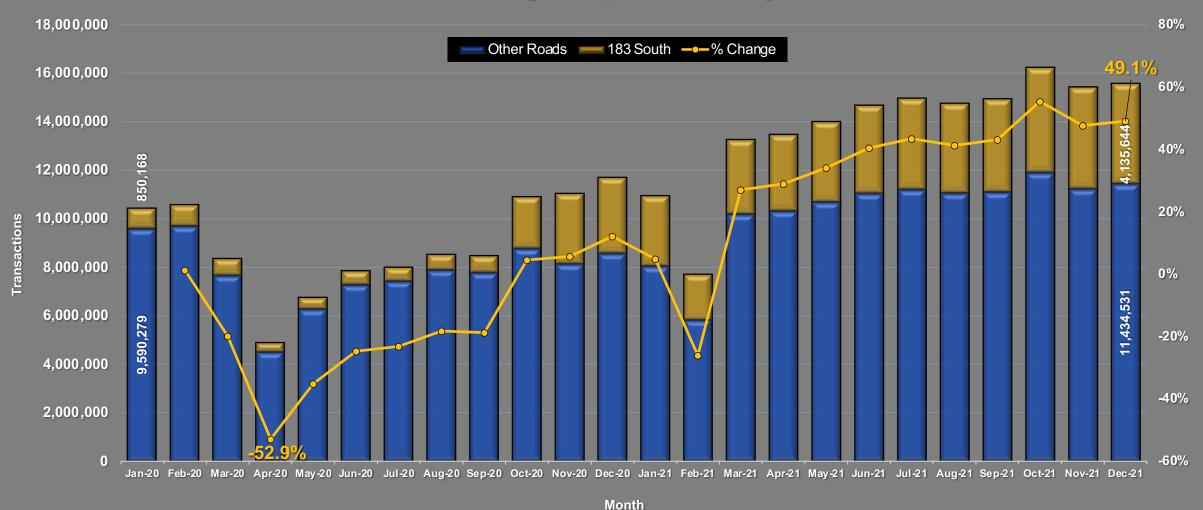






### Monthly Transaction Trend (all roads)

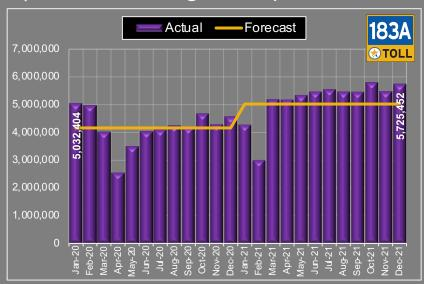


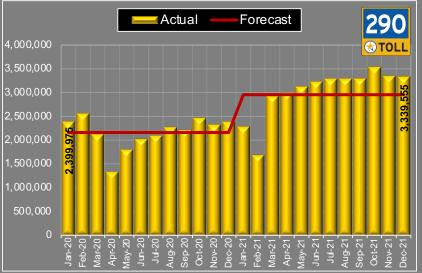


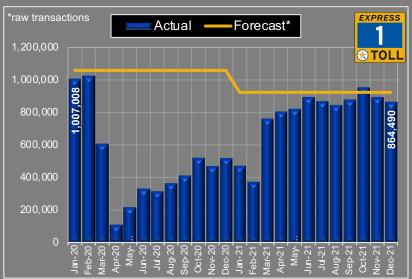


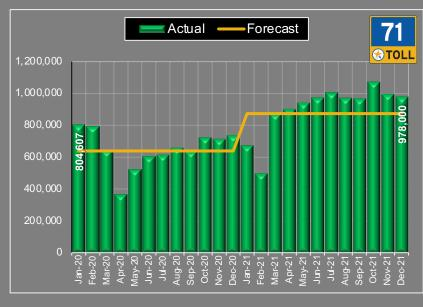
### **Monthly Transaction Trend by Roadway**

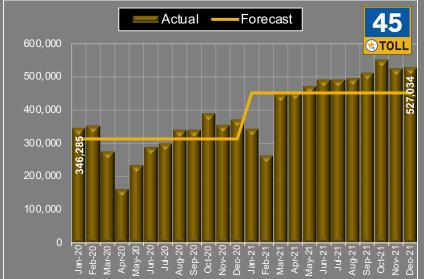
### (Percent change compared to January 2020)

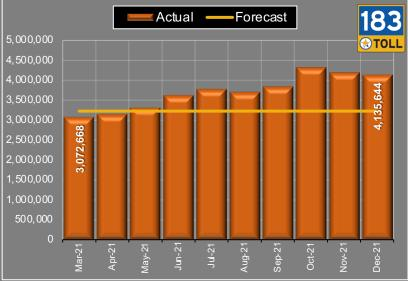










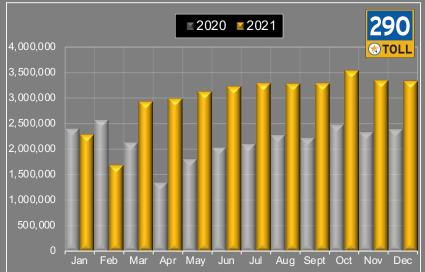


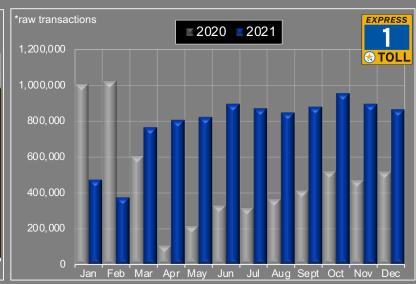


### Monthly Transaction Trend by Roadway

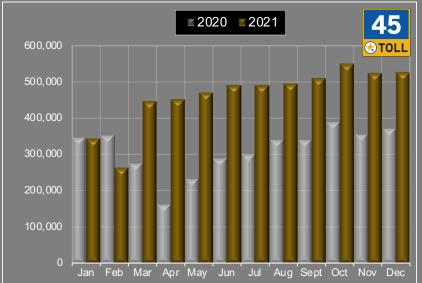
### (Percent change over December 2020)

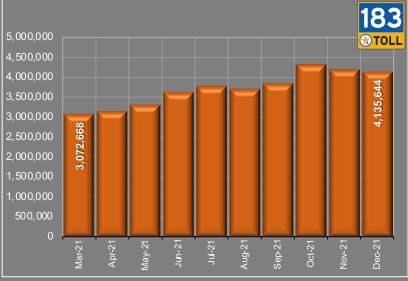












# **Briefings and Reports**

**Executive Director Board Report** 

A. Report on TIFIA Loan closing for the 183 North Mobility Project

B. Agency performance metrics

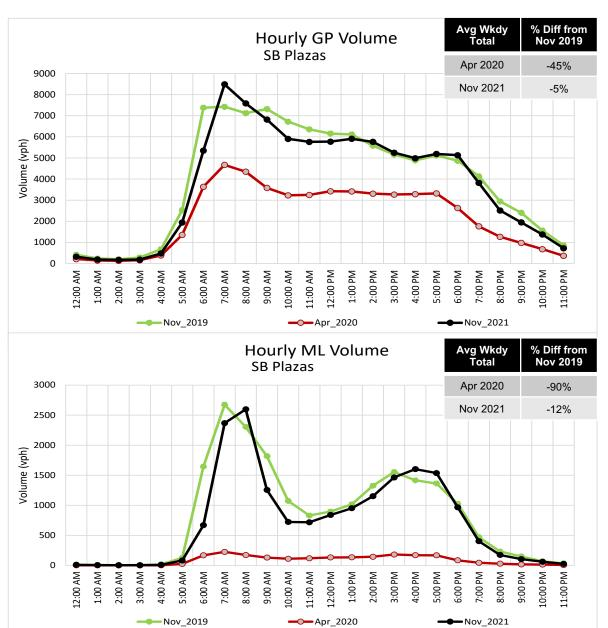
- (i) Roadway performance
- (ii) MoPac performance
- (iii) Call center performance

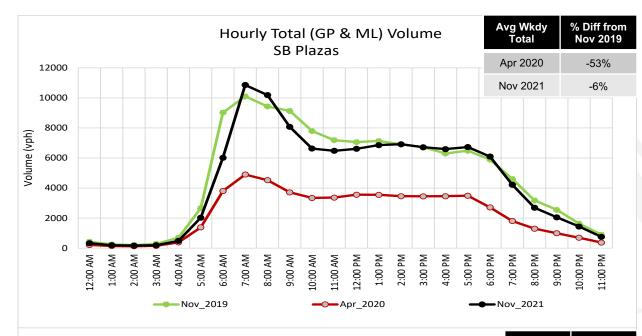
James Bass
Executive Director

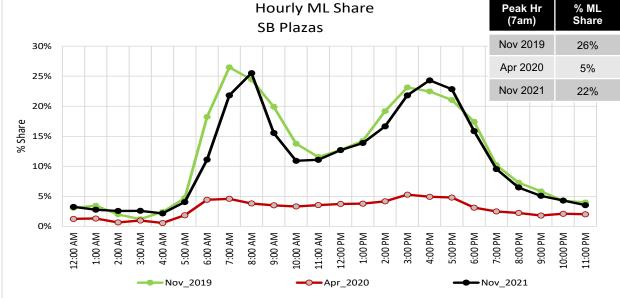
#9A-B



## MoPac N Recovery (2019 to 2021) - SB Total

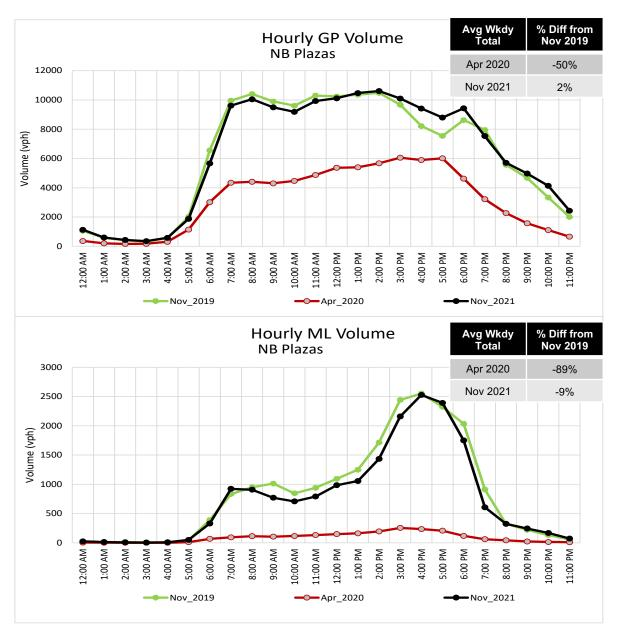


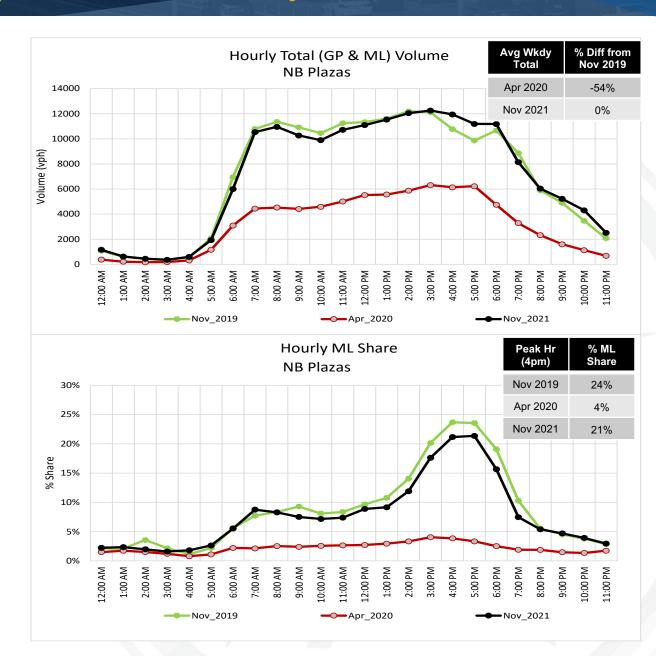






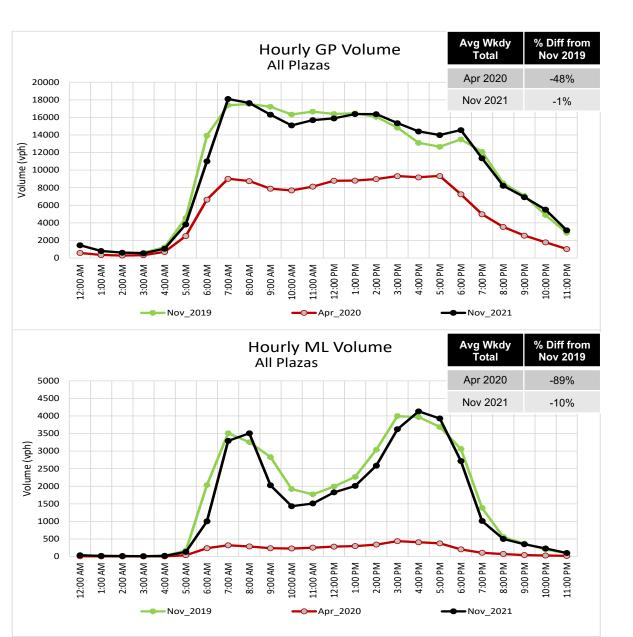
## MoPac N Recovery (2019 to 2021) - NB Total

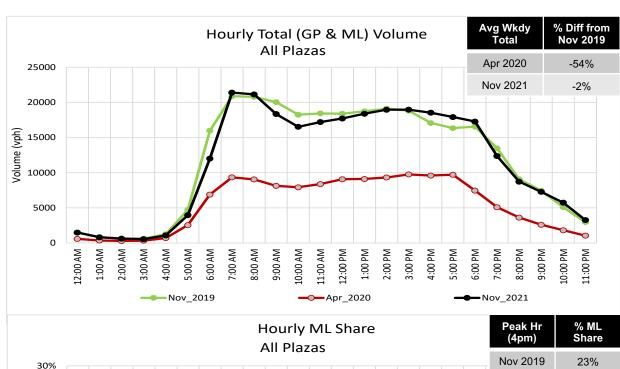


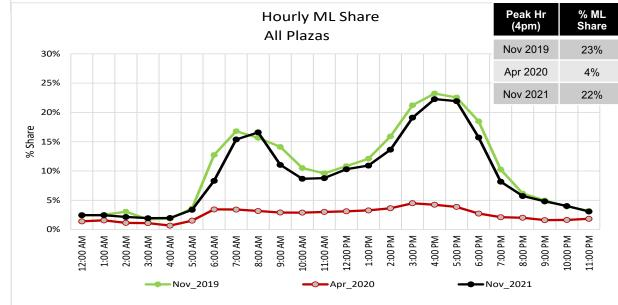




## MoPac N Recovery (2019 to 2021) - All Plazas

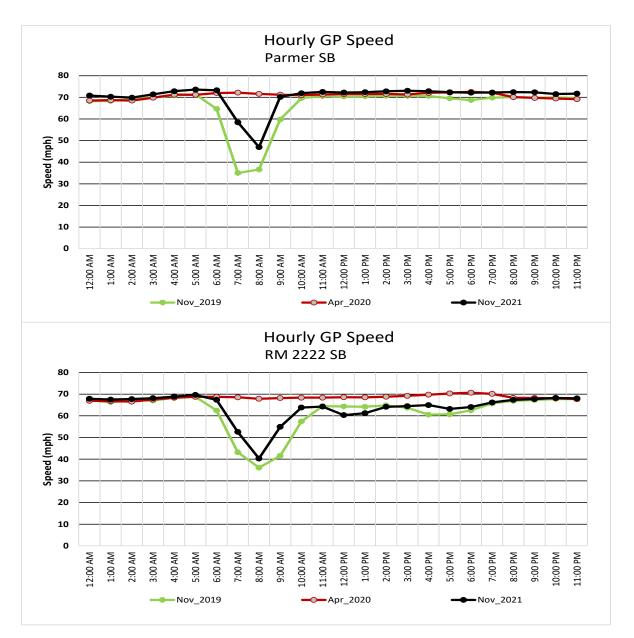


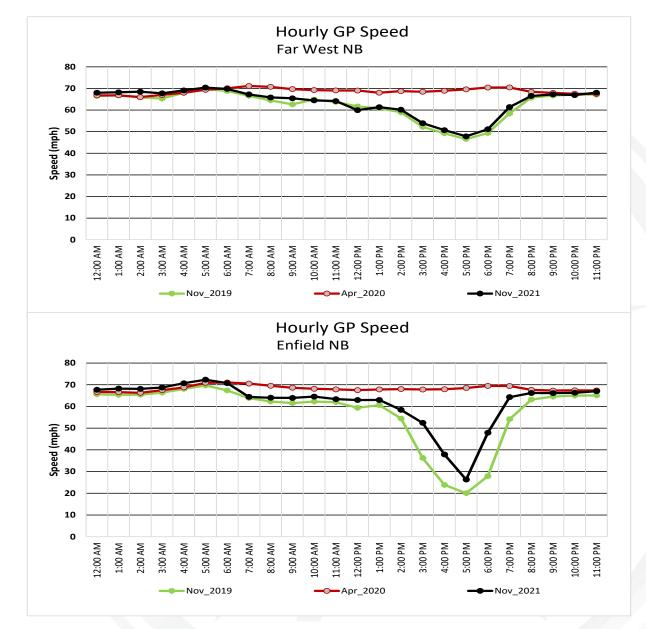






## MoPac N Recovery (2019 to 2021) - GP Speed







### T&R Recovery of MoPac N - 2021 vs 2019



### MoPac N — MLs

- » Notes/Observations
  - » Feb. 2021: Severe winter storm with roadway closures of about 10 days.
  - » Not back to 2019 pre-COVID levels.

# **Briefings and Reports**

**Executive Director Board Report** 

A. Report on TIFIA Loan closing for the 183 North Mobility Project

B. Agency performance metrics

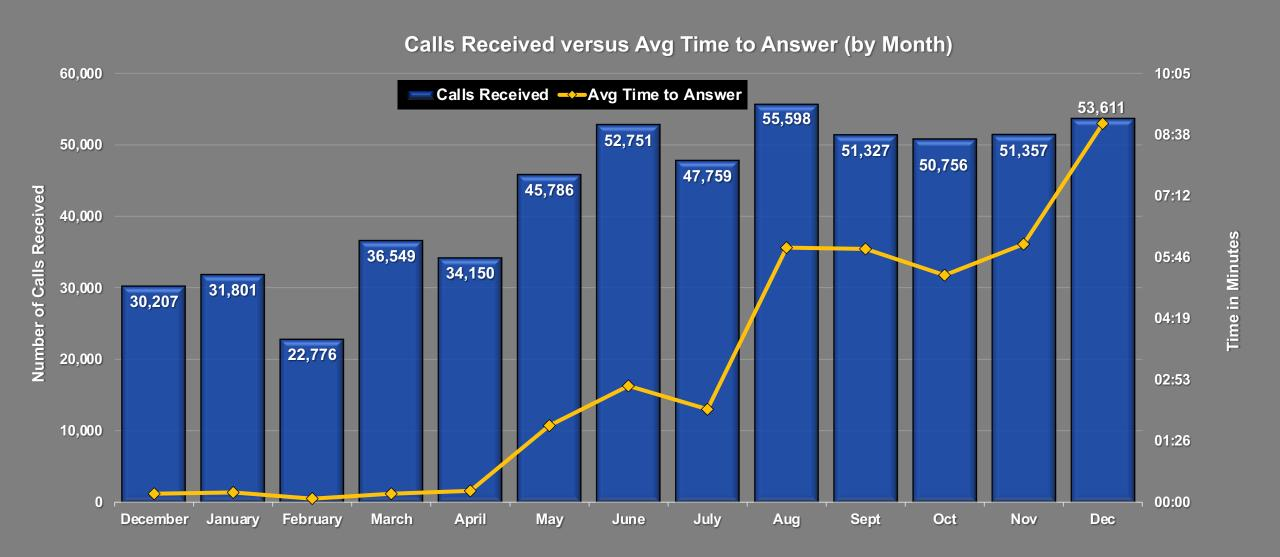
- (i) Roadway performance
- (ii) MoPac performance
- (iii) Call center performance

James Bass
Executive Director

#9A-B



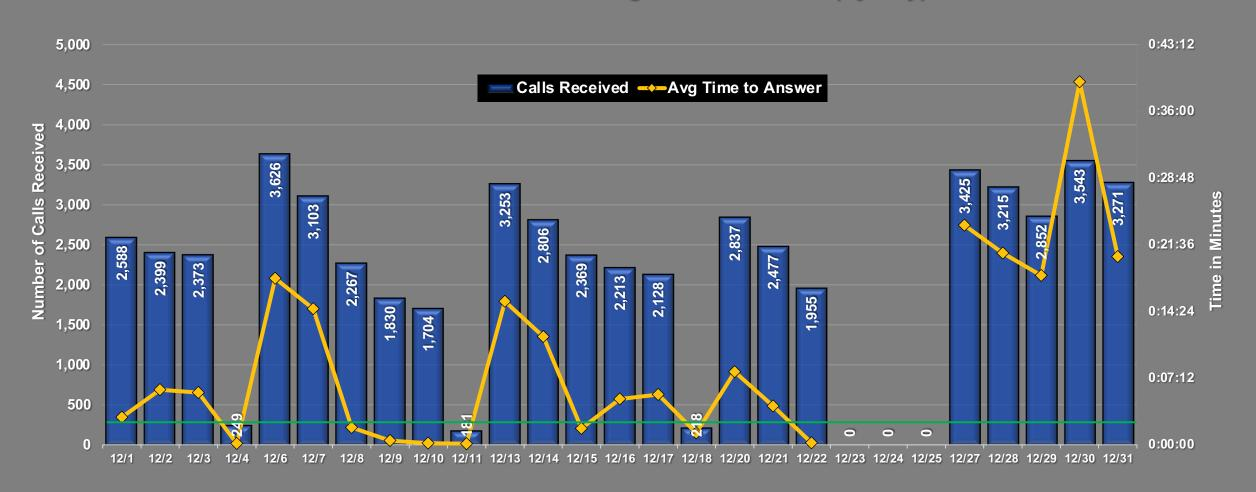
### Call Center Performance (Past Year)





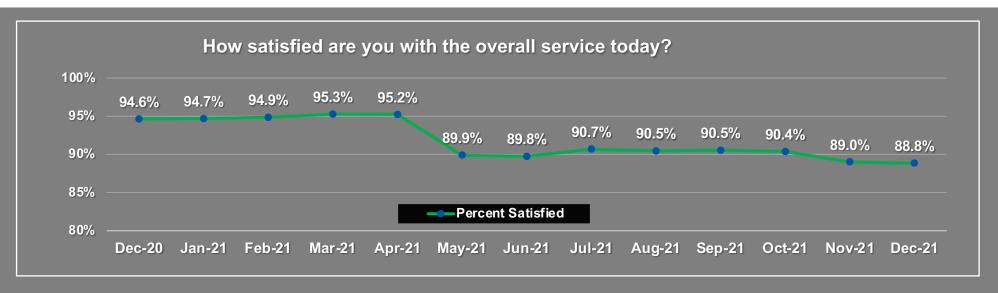
## Call Center Performance (Nov. 2021)

#### Calls Received versus Avg Time to Answer (by Day)

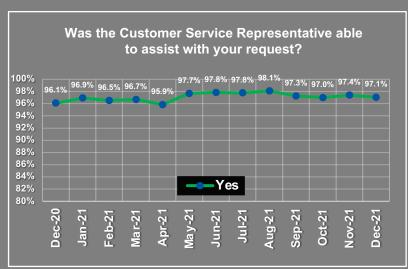


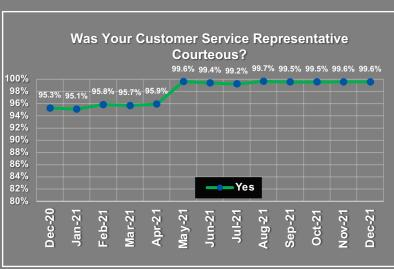


### **Call Center Customer Satisfaction**









Post call survey of customers. Questions were changed in May 2021 impacting scoring trends.

## **Executive Session**

- 10. Discuss legal issues related to claims by or against the Mobility Authority; pending or contemplated litigation and any related settlement offers; or other matters as authorized by §551.071 (Consultation with Attorney).
- 11. Discuss legal issues relating to procurement and financing of Mobility Authority transportation projects, as authorized by §551.071 (Consultation with Attorney).
- 12. Discuss personnel matters as authorized by §551.074 (Personnel Matters).

# 10-12

